Observation of the Decay $B^0 \rightarrow D^{\pm} D^{*\mp}$

K. Abe,⁴² R. Abe,²⁹ T. Abe,⁴³ H. Aihara,⁴⁴ M. Akatsu,²² Y. Asano,⁴⁸ V. Aulchenko,¹ T. Aushev,¹² A. M. Bakich,³⁹ Y. Ban,³³ E. Banas,²⁷ A. Bay,¹⁸ I. Bedny,¹ P. K. Behera,⁴⁹ A. Bondar,¹ A. Bozek,²⁷ J. Brodzicka,²⁷ T. E. Browder,⁷ P. Chang,²⁶ Y. Chao,²⁶ B. G. Cheon,³⁸ R. Chistov,¹² S.-K. Choi,⁶ Y. Choi,³⁸ M. Danilov,¹² L. Y. Dong,¹⁰ A. Drutskoy,¹² S. Eidelman,¹ V. Eiges,¹² Y. Enari,²² H. Fujii,⁸ C. Fukunaga,⁴⁶ N. Gabyshev,⁸ A. Garmash,^{1,8} T. Gershon,⁸ B. Golob,^{13,19} A. Gordon,²¹ R. Guo,²⁴ F. Handa,⁴³ T. Hara,³¹ H. Hayashii,²³ M. Hazumi,⁸ E. M. Heenan,²¹ T. Higuchi,⁴⁴ L. Hinz,¹⁸ T. Hojo,³¹ T. Hokuue,²² Y. Hoshi,⁴² S. R. Hou,²⁶ W.-S. Hou,²⁶ H.-C. Huang,⁵⁰ T. Igaki,²² T. Iijima,²² A. Ishikawa,²² R. Itoh,⁸ M. Iwamoto,² H. Iwasaki,⁸ Y. Iwasaki,⁸ J. Kaneko,⁴⁵ J. H. Kang,⁵² J. S. Kang,¹⁵ P. Kapusta,²⁷ N. Katayama,⁸ H. Kawai,² Y. Kawakami,²² T. Kawasaki,²⁹ H. Kichimi,⁸ D. W. Kim,³⁸ Heejong Kim,⁵² H. J. Kim,⁵² H. O. Kim,³⁸ Hyunwoo Kim,¹⁵ S. K. Kim,³⁷ T. H. Kim,⁵² K. Kinoshita,⁴ S. Korpar,^{13,20} P. Krokovny,¹ R. Kulasiri,⁴ A. Kuzmin,¹ Y.-J. Kwoo,⁵² J. S. Lange,^{5,35} S. H. Lee,³⁷ J. Li,³⁶ D. Liventsev,¹² J. MacNaughton,¹¹ G. Majumder,⁴⁰ S. Matsumoto,³ T. Matsumoto,⁴⁶ K. Miyabayashi,²³ H. Miyake,³¹ H. Miyata,²⁹ G. R. Moloney,²¹ T. Mori,³ T. Nagamine,⁴³ Y. Nagasaka,⁹ T. Nakadaira,⁴⁴ E. Nakano,³⁰ M. Nakao,⁸ J. W. Nam,³⁸ Z. Natkaniec,²⁷ K. Neichi,⁴² S. Nishida,¹⁶ O. Nitoh,⁴⁷ T. Nozaki,⁸ S. Ogawa,⁴¹ F. Ohno,⁴⁵ T. Ohshima,²² S. Okuno,¹⁴ S. L. Olsen,⁷ W. Ostrowicz,²⁷ H. Ozaki,⁸ P. Pakhlov,¹² C. W. Park,¹⁵ H. Park,¹⁷ L. S. Peak,³⁹ J.-P. Perroud,¹⁸ L. E. Piilonen,⁵⁰ F.J. Ronga,¹⁸ N. Root,¹ K. Rybicki,²⁷ H. Sagawa,⁸ S. Saitoh,⁸ Y. Sakai,⁸ M. Satapathy,⁴⁸ O. Schneider,¹⁸ S. Schrenk,⁴ C. Schwanda,^{8,11} S. Semenov,¹² K. Senyo,²² M. E. Sevior,²¹ H. Shibuya,⁴¹ V. Sidorov,¹ J. B. Singh

D. Žontar⁴⁸

(Belle Collaboration)

¹Budker Institute of Nuclear Physics, Novosibirsk ²Chiba University, Chiba ³Chuo University, Tokyo ⁴University of Cincinnati, Cincinnati, Ohio ⁵University of Frankfurt, Frankfurt ⁶Gyeongsang National University, Chinju ⁷University of Hawaii, Honolulu, Hawaii ⁸High Energy Accelerator Research Organization (KEK), Tsukuba ⁹Hiroshima Institute of Technology, Hiroshima ¹⁰Institute of High Energy Physics, Chinese Academy of Sciences, Beijing ¹¹Institute of High Energy Physics, Vienna ¹²Institute for Theoretical and Experimental Physics, Moscow ¹³J. Stefan Institute, Ljubljana ¹⁴Kanagawa University, Yokohama ¹⁵Korea University, Seoul ¹⁶Kyoto University, Kyoto ¹⁷Kyungpook National University, Taegu ¹⁸Institut de Physique des Hautes Énergies, Université de Lausanne, Lausanne ¹⁹University of Ljubljana, Ljubljana ²⁰University of Maribor, Maribor ²¹University of Melbourne, Victoria ²²Nagoya University, Nagoya ²³Nara Women's University, Nara ²⁴National Kaohsiung Normal University, Kaohsiung ²⁵National Lien-Ho Institute of Technology, Miao Li ²⁶National Taiwan University, Taipei ²⁷H. Niewodniczanski Institute of Nuclear Physics, Krakow

²⁸Nihon Dental College, Niigata

²⁹Niigata University, Niigata ³⁰Osaka City University, Osaka ³¹Osaka University, Osaka ³²Panjab University, Chandigarh ³³Peking University, Beijing ³⁴Princeton University, Princeton, New Jersey ³⁵RIKEN BNL Research Center, Brookhaven, New York ³⁶University of Science and Technology of China, Hefei ³⁷Seoul National University, Seoul ³⁸Sungkyunkwan University, Suwon ³⁹University of Sydney, Sydney, New South Wales ⁴⁰Tata Institute of Fundamental Research, Bombay ⁴¹Toho University, Funabashi ⁴²Tohoku Gakuin University, Tagajo ⁴³Tohoku University, Sendai ⁴⁴University of Tokyo, Tokyo ⁴⁵Tokyo Institute of Technology, Tokyo ⁴⁶Tokyo Metropolitan University, Tokyo ⁴⁷Tokyo University of Agriculture and Technology, Tokyo ⁴⁸University of Tsukuba, Tsukuba ⁴⁹Utkal University, Bhubaneswer ⁵⁰Virginia Polytechnic Institute and State University, Blacksburg, Virginia ⁵¹Yokkaichi University, Yokkaichi ⁵²Yonsei University, Seoul (Received 6 June 2002; published 27 August 2002)

We report the first observation of the decay $B^0 \to D^{\pm}D^{*\mp}$ with the Belle detector at the KEKB e^+e^- Collider operated at the Y(4S) resonance. The sum of branching fractions $\mathcal{B}(B^0 \to D^+D^{*-}) + \mathcal{B}(B^0 \to D^-D^{*+})$ is measured to be $(1.17 \pm 0.26^{+0.22}_{-0.25}) \times 10^{-3}$ using the full reconstruction method where both charmed mesons from B^0 decays are reconstructed. A consistent value $[(1.48 \pm 0.38^{+0.28}_{-0.31}) \times 10^{-3}]$ is obtained using a partial reconstruction technique that uses only the slow pion from the $D^{*-} \to \overline{D}^0 \pi^-$ decay and a fully reconstructed D^+ to reconstruct the B^0 .

DOI: 10.1103/PhysRevLett.89.122001

PACS numbers: 13.65.+i, 13.25.Gv, 14.40.Gx

Mixing-induced CP-violating asymmetries have been recently observed by the B factory experiments using modes with charmonia in the final state such as $B^0 \rightarrow$ $J/\psi K_s^0$ [1]. With little theoretical ambiguity, the observed asymmetries determine $\sin 2\phi_1$, where ϕ_1 is one of the angles of the unitary triangle of the Cabibbo-Kobayashi-Maskawa matrix [2] in the framework of the standard model. Further understanding of CP violation and probes of new physics require measurements of CP violation in additional decay modes. One class of such modes, the doubly charmed decays $B^0 \rightarrow D^{(*)}D^{(*)}$, has attracted a great deal of attention [3]. While measurements of asymmetries in these modes are sensitive to $\sin 2\phi_1$, a deviation from the expected value is possible due to penguin contributions with additional phases from new physics. Among the doubly charmed decays, $B^0 \rightarrow D^{\pm} D^{*\mp}$ is the most promising because neither an isospin analysis nor an angular analysis is necessary to measure ϕ_1 [4]. So far only an upper limit for the branching fraction of $B^0 \rightarrow D^{\pm}D^{*\mp}$ of 6.3×10^{-4} was obtained by the CLEO Collaboration [5], although a naïve expectation for this branching fraction is 1.0×10^{-3} , scaling from the well-measured branching fractions for the Cabibbo-allowed processes $B^0 \to D_s^+ D^{*-}$ and $B^0 \to D^- D_s^{*+}$ [6].

The data used for this analysis were taken with the Belle detector [7] at the KEKB asymmetric e^+e^- (3.5 on 8.0 GeV) collider [8]. The integrated luminosity used for this analysis is $29.4 \, \text{fb}^{-1}$ collected at the $\Upsilon(4S)$ resonance $(\sqrt{s} = 10.58 \,\text{GeV})$ (referred to as on-resonance data) and 3.0 fb⁻¹ at a center-of-mass (CM) energy just below the threshold of $B\overline{B}$ pair production (referred to as continuum data). The on-resonance data correspond to $31.9 \times 10^6 B\overline{B}$ pairs. The Belle detector is a large-solidangle magnetic spectrometer that consists of a three-layer silicon vertex detector (SVD), a 50-layer central drift chamber (CDC), a mosaic of aerogel threshold Čerenkov counters (ACC), time-of-flight scintillation counters (TOF), and an array of CsI(Tl) crystals (ECL) located inside a superconducting solenoid coil that provides a 1.5 T magnetic field. An iron flux-return located outside of the coil is instrumented to detect K_L mesons and to identify muons (KLM).

In the full reconstruction method we consider the decay $B^0 \rightarrow D^+ D^{*-}$ [9] followed by $D^{*-} \rightarrow \overline{D}^0 \pi^-$. Five decay modes are used for \overline{D}^0 reconstruction: $K^+ \pi^-$, $K^+ \pi^- \pi^- \pi^+$, $K^0_S \pi^+ \pi^-$, $K^+ \pi^- \pi^0$, and $K^+ K^-$; D^+ mesons are reconstructed through $K^- \pi^+ \pi^+$ and $K^0_S \pi^+$ decay modes.

Charged tracks are required to be consistent with the hypothesis that they originated from the interaction point in the *r*- ϕ plane. Charged kaon candidates are required to be positively identified based on the combined information from the ACC, TOF, and CDC dE/dx systems. Only charged pion candidates involved in D^+ reconstruction are required to be positively identified to suppress the feed-down from the Cabibbo-allowed $B^0 \rightarrow D_s^{(*)+}D^{*-}$ decays.

 $K_{\rm S}^0$ candidates are reconstructed from $\pi^+\pi^-$ pairs with a common vertex that is displaced from the interaction point in the $r-\phi$ plane and requiring an invariant mass within $\pm 3\sigma$ ($\pm 7.2 \,\mathrm{MeV}/c^2$) of the nominal K_S^0 mass. π^0 meson candidates are reconstructed from pairs of photons, each with energy greater than 0.1 GeV, that have an invariant mass within $\pm 3\sigma$ ($\pm 13.5 \,\mathrm{MeV}/c^2$) of the nominal π^0 mass. The \bar{D}^0 and D^+ candidates are required to have an invariant mass within $\pm 2\sigma$ of the nominal masses (the mass window depends on the mode and varies from 8 to 22 MeV/ c^2), where σ is the channel-dependent mass resolution. D^{*-} candidates are formed from a \bar{D}^0 and a slow pion candidate $(\pi_{\underline{slow}}^{-})$. We require the mass difference between D^{*-} and \bar{D}^0 to be within $\pm 11\sigma(\sim 5 \,\mathrm{MeV}/c^2)$ of the known mass difference in order to accommodate large non-Gaussian tails in the $D^{*-} \rightarrow \bar{D}^0 \pi_{slow}^-$ mass distribution, which contain 16% of the signal.

 $B^0 \rightarrow D^+ D^{*-}$ candidates are selected using the CM energy difference, $\Delta E \equiv E_B - E_{\text{beam}}^{CM}$, and the beamconstrained mass $M_{bc} \equiv \sqrt{(E_{\text{beam}}^{CM})^2 - P_B^2}$, where $E_B(P_B)$ is the energy (momentum) of the *B* candidate and E_{beam}^{CM} is the CM beam energy. The scatter plot of ΔE versus M_{bc} , and the projections onto ΔE and M_{bc} are shown in Figs. 1(a)-1(c), respectively. If more than one candidate is found in an event, we use one of several criteria (e.g., best vertex-constrained fit of the D meson, number of CDC hits, best K_S^0 or π^0 fit), depending on the kind of ambiguity, to make a selection. For example, the best vertex-constrained fit is used to select among multiple D meson candidates. We define the signal region by $|\Delta E| < 1$ 0.02 GeV and $5.2725 < M_{bc} < 5.2900 \,\text{GeV}/c^2$, corresponding to $\sim \pm 2\sigma$ and $\sim \pm 2.5\sigma$, respectively. Forty candidates are found in the signal box. Figure 1(d) shows the background subtracted helicity angle (θ) distribution of the D^{*-} candidate. The distribution follows the $\cos^2\theta$ distribution that is expected for a pseudoscalar to pseudoscalar vector decay.

The signal resolution in M_{bc} is dominated by the beam energy spread, while the ΔE resolution is dominated by the energy resolutions of D^+ and D^{*-} . Therefore the M_{bc} distribution is less channel dependent and is more suitable for the extraction of the signal yield. We fit the M_{bc} projection with a Gaussian and the ARGUS background function [10]. The result is 29.6 ± 6.6 signal events. The statistical significance, defined as $\sqrt{-2 \ln[\mathcal{L}(0)/\mathcal{L}_{max}]}$, is 7.0 σ , where $\mathcal{L}_{max}[\mathcal{L}(0)]$ is the maximized likelihood with (without) the signal contribution. A consistent yield

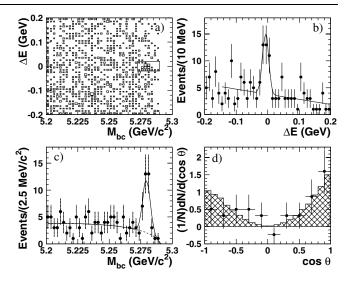


FIG. 1. Kinematical distributions of $B^0 \rightarrow D^+ D^{*-}$ candidates: (a) scatter plot of ΔE versus M_{bc} ; (b) ΔE projection for M_{bc} signal window, where the curve represents the fit described in the text; (c) M_{bc} projection for ΔE signal window, where the curve represents the fit described in the text; (d) $\cos\theta$ distributions for the data (points with error bars) and for the MC signal (shaded histogram).

 (28.0 ± 7.0) is obtained by fitting the ΔE distribution with a Gaussian function over a linear background.

As possible sources which can contribute to the signal peak, we consider $B \rightarrow D^+ \pi_{slow}^- \bar{D}^0$ decay, where D^+ and π_{slow}^- come from resonant states $[D_1(2420) \text{ or } D_2(2460)]$ or a nonresonant state. The resonant state contribution is checked using the invariant mass of the D^+ and π_{slow}^- . All the candidates have invariant mass below 2.2 GeV/ c^2 , hence there is no indication of resonant states of D^+ and π_{slow}^- . The nonresonant contribution is checked using the Monte Carlo simulation (MC) and found to be significantly suppressed by the D^{*-} selection requirements.

The reconstruction efficiencies for each of the ten subchannels are listed in Table I (the MC statistical errors on the efficiencies are negligible). For the branching fraction calculation $\mathcal{B}[\Upsilon(4S) \rightarrow B^0 \bar{B}^0]$ is assumed to be 0.5. The systematic error is dominated by the uncertainty in the charged track reconstruction efficiency [2% for each track]. The uncertainty in the signal yield is estimated by varying the signal and background parameters in the fit. Contributions to the systematic error are summarized in Table II. Finally, the branching fraction of $B^0 \rightarrow D^{\pm}D^{*\mp}$ is

TABLE I. The B reconstruction efficiencies (%) for the full reconstruction.

Channel	$K^+\pi^-$	$K^+\pi^-\pi^-\pi^+$	$K^0_S \pi^+ \pi^-$	$K^+ \pi^- \pi^0$	K^+K^-
$K^{-}\pi^{+}\pi^{+}$	10.7	3.81	3.88	2.60	7.78
$K^0_S\pi^+$	12.4	4.39	4.24	2.89	8.83

TABLE II. Systematic errors on the branching fraction (%).

Error source	Full	Partial
Reconstruction efficiency	±17	±12
Particle identification	± 6	± 4
Signal and background shape	$^{+1}_{-7}$	+13 -15
Correlated background		$^{-15}_{+2}_{-3}$
Number of $B\overline{B}$ pairs	±1	±1
D branching fractions	±7	±7
Total	$^{+19}_{-21}$	$^{+19}_{-21}$

determined to be $(1.17 \pm 0.26^{+0.22}_{-0.25}) \times 10^{-3}$, where the first error is statistical and the second is systematic.

We also use the D^{*-} partial reconstruction technique previously used by the ARGUS and CLEO Collaborations [11–13] which benefits from a higher B^0 reconstruction efficiency. *B* mesons produced in Y(4*S*) decays have low CM momenta ($\approx 340 \text{ MeV}/c$) resulting in charmed mesons from $B^0 \rightarrow D^+D^{*-}$ being almost back-to-back in the CM frame. The direction of the π_{slow}^- from the D^{*-} decay well approximates the direction of the mother particle due to the small energy release in the D^{*-} decay. Thus the CM angle α between π_{slow}^- and D^+ can be employed as a signature of this decay. Another signature of the decay $B^0 \rightarrow D^+D^{*-}$ is the D^{*-} polarization angle (θ) which can be calculated in the partial reconstruction technique using kinematical constraints. We use the CLEO definition of the polarization angle in a partial reconstruction [13]:

$$\cos\theta = \frac{-\beta_{D^*}(E_{\pi}^* - E_{D}^*)}{2P_{\pi}^*} + \frac{P_{\pi}^2 - P_{D}^2}{2\beta_{D^*}\gamma_{D^*}^2 M_{D^*}P_{\pi}^*},$$

where P_{π} (P_{π}^*) is the π_{slow}^- momentum in the CM frame (D^{*-} rest frame), and E_{π}^* (E_D^*) is the energy of the π_{slow}^- (\overline{D}^0) in the D^{*-} rest frame. P_D , β_{D^*} , and γ_{D^*} correspond to the \overline{D}^0 momentum in the CM frame and the Lorentz factors for D^{*-} , calculated using energy conservation and the known B^0 CM energy. The polarization angle distribution should exhibit a $\cos^2\theta$ behavior due to the zero helicity state of the D^{*-} .

To suppress the backgrounds, which are much larger than for the full reconstruction method, tighter D^+ meson selection criteria are applied. D^+ mesons are reconstructed using the $K^-\pi^+\pi^+$ decay mode only. Tracks from D^+ meson decays are required to have associated SVD hits to guarantee a valid vertex reconstruction and are refitted to a common vertex. The good quality of the vertex fit is required. We exploit the relatively large D^+ decay length and require the decay path direction to be consistent with the momentum direction of the D^+ : $\cos(\vec{V}_D, \vec{P}_D)_{r-\phi} > 0$, where \vec{V}_D is a vector from the interaction point to the reconstructed D^+ vertex. This requirement has an efficiency of 87% for real D^+ s and suppresses the combinatorial background by a factor of 2. The D^+ CM momentum is required to lie in the interval $1.63 < P_{D^+} < 1.97 \text{ GeV}/c$ and the π_{slow}^- is required to have CM momentum smaller than 0.2 GeV/c; these requirements are the kinematic limits for the studied decays.

Some of the large backgrounds exhibit a similar angular tendency to the signal, e.g., the $c\bar{c}$ continuum background. Continuum events are partially removed by requiring the ratio of the second and zeroth Fox-Wolfram moments [14] to be smaller than 0.4. To disentangle the signal and the continuum background, the whole data sample is divided into two subsamples: the sample with a high-momentum lepton in the event (referred to below as "leptonic"), and the sample without high-momentum leptons ("non-leptonic" sample). Lepton candidates are required to be positively identified as either a muon or an electron and to have CM momenta larger than 1.1 GeV/c.

In the leptonic data sample, the presence of a highmomentum lepton in the event significantly reduces the continuum background. This background can be further suppressed using the angular correlation between the lepton and the D^+ candidate in the continuum. We require this angle to satisfy $-0.8 < \cos(\vec{P}_{D^+}, \vec{P}_{\ell^\pm}) < 0.9$. The continuum contribution is estimated to be smaller than 1% from the analysis of both continuum data and MC simulation. In addition, this requirement removes a significant part of the $B\overline{B}$ background where the lepton and the D^+ originate from the same *B* meson.

The selected $D^+ \pi_{slow}^-$ combinations are divided into two independent regions of the polarization angle. The region $0.5 < |\cos\theta| < 1.05$ (referred to below as region *A*) contains 85% of the signal events, while the region $|\cos\theta| < 0.5$ (region *B*) is dominated by background. The distributions of $\cos\alpha$ for regions *A* and *B* are shown in Figs. 2(a) and 2(b). The points with error bars are the data while the generic $B\overline{B}$ MC background distributions

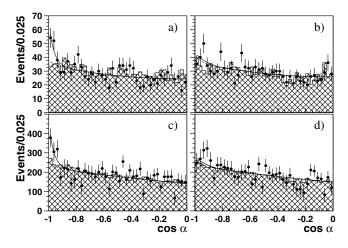


FIG. 2. (a) and (b) $\cos \alpha$ distributions for the leptonic sample, in regions A and B, respectively; (c) and (d) $\cos \alpha$ distributions after continuum subtraction in the nonleptonic sample. Shaded histograms show the expected background distributions for generic $B\overline{B}$ MC. The curves represent the fit described in the text.

are superimposed and shown as shaded histograms. The $B^0 \rightarrow D_s^{(*)+} D^{*-}$ and $B^0 \rightarrow D^{*+} D^{*-}$ decay channels are excluded from the generic MC and are studied separately.

In the nonleptonic sample, the continuum data distributions of $\cos \alpha$ are scaled by a factor to account for the difference in the relative luminosities and cross sections between on-resonance and continuum data and are then subtracted from the on-resonance data. The resulting $\cos \alpha$ distributions for regions *A* and *B* are shown in Figs. 2(c) and 2(d). The data are the points with error bars while the generic $B\overline{B}$ MC background distributions are superimposed and shown as shaded histograms.

The contamination from $B^0 \xrightarrow{\sim} D_s^{(*)+} D^{*-}$ and $B^0 \xrightarrow{\sim}$ $D^{*+}D^{*-}$, which produces similar peaks in the $\cos\alpha$ distribution are studied using the MC and normalized to the branching fractions measured in [5,12]. We assume the D^{*-} is not polarized in these channels; the effect of possible D^{*-} polarization is included in the systematic error. The contributions of $B^0 \rightarrow D_s^{(*)+} D^{*-}$ in region A are estimated to be 4.0 ± 0.7 and 27 ± 5 events for leptonic and nonleptonic samples, respectively; the $B^0 \rightarrow D^{*+}D^{*-}$ contributions are 3.0 ± 1.2 and 20 ± 8 events. Several other correlated backgrounds are studied in detail. The Cabibboallowed decays $B \rightarrow D^{*-}D^{(*)+}K$ result in D^+ CM momentum below our requirement and are completely rejected by the selection; for $B \rightarrow D_1(2420)[D_2^*(2460)]D^{(*)}$ decays the D^+ CM momentum is also shifted to lower values and these modes are strongly suppressed. The decays $B \rightarrow$ $D^{(*)-}\rho$ and $B \rightarrow D^{(*)-}a_1$ are studied with different polarization hypotheses and are found not to produce a peak at $\cos \alpha = -1$. The possible contribution of these background sources is included in the systematic error.

Finally, each pair of $\cos \alpha$ distributions, Figs. 2(a) and 2(b) and 2(c) and 2(d), is fitted simultaneously to signal and background functions. The signal is parametrized by an exponential function which is a good description of the MC signal. The ratio of signal events in regions A and B is fixed according to the MC. The $B^0 \rightarrow D_s^{(*)+} D^{*-}$ and $B^0 \rightarrow$ $D^{*+}D^{*-}$ background contributions are fixed in each region separately. The shape of other combinatorial backgrounds is parametrized by a second order polynomial that is assumed to be the same for regions A and B, in agreement with the MC. The fit finds 37.6 ± 13.2 and 283 ± 103 signal events in the leptonic and nonleptonic samples, respectively. As a cross check, we fit the $\cos\alpha$ distribution in eight bins of $\cos\theta$. The resulting polarization angle distributions are shown in Figs. 2(b) and 3(a) for the leptonic and nonleptonic samples, respectively; the expected $\cos^2\theta$ behavior can be seen in both samples.

One of the largest contributions to the systematic error in the signal yield is the uncertainty of the background shape. We use different background parametrizations to check the stability of the result against the choice of the background function. We also perform a fit with the background shape fixed from the generic $B\overline{B}$ MC. A summary of the systematic error sources is given in Table II.

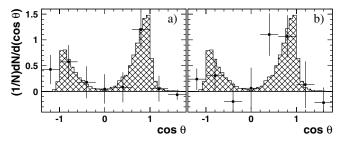


FIG. 3. Distributions of $\cos\theta$: (a) leptonic sample; (b) nonleptonic sample. Shaded histograms show the signal MC.

The overall efficiencies estimated for the leptonic and nonleptonic samples are equal to 8.4×10^{-4} and 5.7×10^{-3} , respectively. We calculate the sum of branching fractions $\mathcal{B}(B^0 \to D^+ D^{*-}) + \mathcal{B}(B^0 \to D^- D^{*+})$ from the measurements with leptonic and nonleptonic samples to be $(1.41 \pm 0.52^{+0.27}_{-0.30}) \times 10^{-3}$ and $(1.57 \pm 0.57^{+0.30}_{-0.33}) \times 10^{-3}$, respectively, where the first error is statistical and the second is systematic. Averaging these two measurements we calculate $\mathcal{B}(B^0 \to D^+ D^{*-}) + \mathcal{B}(B^0 \to D^- D^{*+}) = (1.48 \pm 0.38^{+0.28}_{-0.31}) \times 10^{-3}$.

In summary, we report a measurement of the sum of the branching fractions for the decays $B^0 \rightarrow D^+D^{*-}$ and $B^0 \rightarrow D^-D^{*+}$ using two analysis methods. The sum of the branching fractions $\mathcal{B}(B^0 \rightarrow D^+D^{*-}) + \mathcal{B}(B^0 \rightarrow D^-D^{*+})$ is calculated to be $(1.17 \pm 0.26^{+0.22}_{-0.25}) \times 10^{-3}$ using the full reconstruction method and $(1.48 \pm 0.38^{+0.28}_{-0.31}) \times 10^{-3}$ using the partial reconstruction technique. For calculations of the average branching fraction in this channel, the result from full reconstruction should be used. The partial reconstruction result is a consistency check and the sample obtained using this method will be used to improve statistics in future measurements of *CP* violation. Our results are higher than the upper limit from CLEO; they are, however, consistent with the expectation based on $B^0 \rightarrow D^*D_s^{(*)}$.

We wish to thank the KEKB accelerator group for the excellent operation of the KEKB accelerator. We acknowledge support from the Ministry of Education, Culture, Sports, Science, and Technology of Japan and the Japan Society for the Promotion of Science; the Australian Research Council and the Australian Department of Industry, Science and Resources; the National Science Foundation of China under Contract No. 10175071; the Department of Science and Technology of India; the BK21 program of the Ministry of Education of Korea and the CHEP SRC program of the Korea Science and Engineering Foundation; the Polish State Committee for Scientific Research under Contract No. 2P03B 17017; the Ministry of Science and Technology of the Russian Federation; the Ministry of Education, Science and Sport of the Republic of Slovenia; the National Science Council and the Ministry of Education of Taiwan; and the U.S. Department of Energy.

*On leave from Nova Gorica Polytechnic, Slovenia.

- Belle Collaboration, K. Abe *et al.*, Phys. Rev. Lett. **87**, 091802 (2001); BaBar Collaboration, B. Aubert *et al.*, Phys. Rev. Lett. **87**, 091801 (2001).
- [2] M. Kobayashi and T. Maskawa, Prog. Theor. Phys. 49, 652 (1973).
- [3] I. Dunietz *et al.*, Phys. Rev. D **43**, 2193 (1991);
 M. Ciuchini *et al.*, Phys. Rev. Lett. **79**, 978 (1997); A. I. Sanda and Z.-Z. Xing, Phys. Rev. D**56**, 341 (1997); X.-Y. Pham and Z.-Z. Xing, Phys. Lett. B **458**, 375 (1999).
- [4] Z.-Z. Xing, Phys. Lett. B 443, 365 (1998).
- [5] CLEO Collaboration, E. Lipeles *et al.*, Phys. Rev. D 62, 032005 (2000).
- [6] Particle Data Group, D. E. Groom *et al.*, Eur. Phys. J. C 15, 1 (2000).

- [7] Belle Collaboration, A. Abashian *et al.*, Nucl. Instrum. Methods Phys. Res., Sect. A **479**, 117–232 (2002).
- [8] *KEKB B Factory Design Report*, KEK Report No. 95-1, 1995 (unpublished).
- [9] The charge conjugate modes are implicitly included.
- [10] ARGUS Collaboration, H. Albrecht *et al.*, Phys. Lett. B 229, 304 (1989).
- [11] ARGUS Collaboration, H. Albrecht *et al.*, Phys. Lett. B **324**, 249 (1994).
- [12] CLEO Collaboration, S. Ahmed *et al.*, Phys. Rev. D 62, 112003 (2000).
- [13] CLEO Collaboration, G. Brandenburg *et al.*, Phys. Rev. Lett. **80**, 2762 (1998).
- [14] G.C. Fox and S. Wolfram, Phys. Rev. Lett. 41, 1581 (1978).